

SHIP SPECIFICATIONS

Occupancy: Net Tonnage: Length: Beam: Guest Decks: Cruising Speed: Refurbished: Electric Current: Officers and Crew: Ship's Registry:

690 (Double Occupancy) 30,277 592 feet (180 meters) 84 feet (25 meters) Eight 18.5 knots 2016 110/220 AC 408 International Officers, Crew and Staff Malta

8036 🛔

8040 🛔

8042 🛔

8044 🛔

8046 🛔

8050 🛔

8052 畣

8054 🛔

8056

8058

8060

8062

8064

8066

8068

8070

8088

8005

H

ELEVATORS

8018 8021

8020 8023

8038 8041

8048 8051

ELEVATORS

8057

8037

8039

8043

8045

8047

8049

8053

8055

8059 🛔

8061 🛔

8063 🛔

8065 🛔

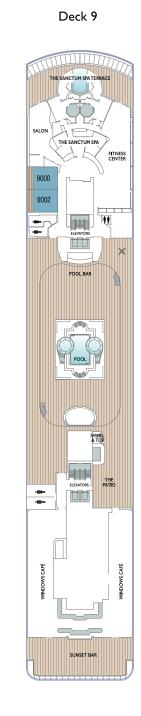
8067 🛔

8069 🛔

8071 🛔

8073 🛔

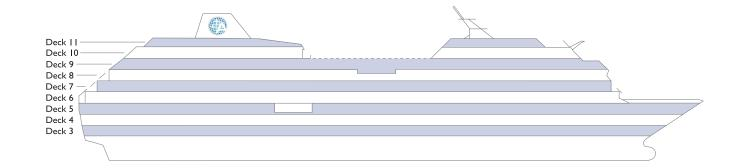
8091 8093

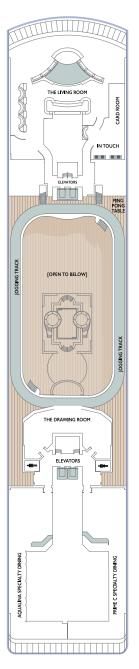




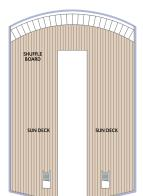
*Category 08 Staterooms have obstructed views. Deck plans are not drawn to scale, and deck numbers reflect guest levels only.

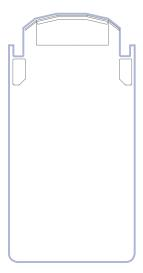
Azamara Journey Deck Plans | From January 27, 2016. ©2016 Azamara Club Cruises. Ships' Registry: Malta. Deck plans are subject to change without notice. Deck plan updated January 26, 2016.







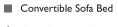






04 Club Oceanview Stateroom 05 Club Oceanview Stateroom 06 Club Oceanview Stateroom 08 Club Oceanview Stateroom * 09 Club Interior Stateroom 10 Club Interior Stateroom II Club Interior Stateroom

12 Club Interior Stateroom



- ▲ Club Continent Suites with Tub
- Interior Stateroom Door Location
- Connecting Staterooms
- Restrooms
- X Smoking Area
- & Wheelchair-Accessible Stateroom

